

ECO Equipment Package

3 Speed Pump (11030036) Cartridge Filter CL 100 (11070022) Enduro Chlorinator 15 gram (EC_15)





When looking to reduce your cost of owning your pool, this is the pump for you. It saves up to 70% of running costs compared to a single-speed pump. Made from the same chassis as the SQI pump, this pump has paired the reliability of Poolrite-made pumps with the latest technology for energy savings.



Cost and Energy Efficient

Unique multispeed motor allows you to set the speed and reduce energy consumption along with annual energy bills by up to 70%.



Low maintenance

Featuring Poolrite's renowned lid design for fast and easy basket access, is a hassle-free choice due to its ease of cleaning and maintenance.



Ultra quiet operation

Less noise than your standard dishwasher.



Latest Motor Technology

Featuring cutting-edge brushless DC motor technology for an extended lifespan of the pump.



Proven performance

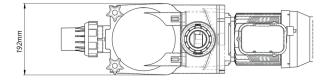
All Poolrite pumps are backed by decades of rigorous testing ensuring that our pumps last the longest in the market.

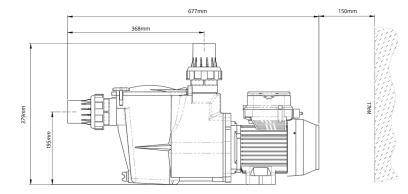


True Variable Speed

Have the ability to change and preprogram different speeds. Digital control panel RPM read out with adjustable speed settings.

Product Overview

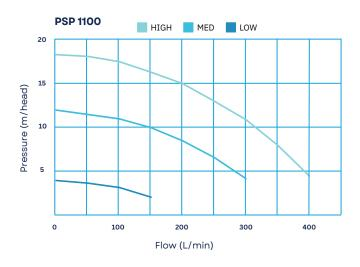




The Perfect Fit

When you swap the SQ Pro for other Poolrite pumps you can effortlessly install it without modifying the plumbing.

The SQ Pro is designed to be compatible with all Poolrite SQ models, including the SQI Series, SQ Junior, and SQ Gemini.



Warranty



10-year pump housing



4-year motor and all other components



Specifications

MODEL NAME	OUTPUT HP	VOLTS	PHASE	INPUT WATTS	OUTPUT WATTS	FULL LOAD AMPS	FLOW RATE @ 8M/H	ENERGY STAR RATINGS
SQ PRO 1100	1.5	240	Single	1400	1100	9.65	345 lpm	6





CL Series

CARTRIDGE FILTER



EASY TO USE, COMPACT AND ULTRA FINE

The C series Cartridge Filters are compact, economical filters designed to effectively filter your pool from unwanted debris, with an internal element fabricated from pleated reusable polyester fabric designed to maximize cleaning abilities.

Cartridge Filters are an excellent alternative to traditional sand filters. Where as a traditional sand filter typically filters between 60-20 microns (depending on media) a cartridge filter will filter between 15-10 microns, thereby giving much better water clarity.



Filters 15-10 Microns

Captures particles down to 10 microns for crystal-clear water.



Configurable Ports

Four configurable ports enable easy integration and optimal placement, enhancing installation versatility.



Easy to Clean

Quick access lock-ring and auto air bleed for simpler upkeep. Spend less time on upkeep and more time enjoying your pool.

Warranty



4 years warranty (excluding cartridge)

Specifications

Model Name	Filter Area	Max Flow Rate	Max Presure	Max Pool size	Minimum Element Removal Height
CL 100	100 sf	370 L/min	280 kPa	25,000	1075 mm





Experience peace of mind by owning the Poolrite "Enduro" chlorinator, a reliable and innovative solution that promises pristine pool water with minimal effort. This versatile system supports salt and mineral salt treatments, easily adapting to your preferred pool care routine. Its intuitive touchpad simplifies operation, letting you manage your pool's maintenance with just a few taps. With the self-cleaning cell feature, you can enjoy long stretches of uninterrupted use without frequent maintenance—backed by a robust warranty that assures a worry-free experience for years to come.



Designed for Australia

Engineered to endure the intense conditions of Australian summers, ensuring optimal performance and durability year-round.



Self-Cleaning Cell

Features an ultra-long life cell that self-cleans, reducing maintenance requirements.



Versatility

Compatible with both salt and mineral salt, accommodating different pool treatment preferences.



Simple Installation

Installing a chlorinator has never been easier with our quick connect cells.



User-Friendly Interface

Easy-to-use touch pad with a multifunctional menu system, ensuring straightforward operation.



Comprehensive Functionality

Includes features like automatic battery backup, built-in salt/TDS test, and multiple operational modes (backwash, super chlorinate, winter)